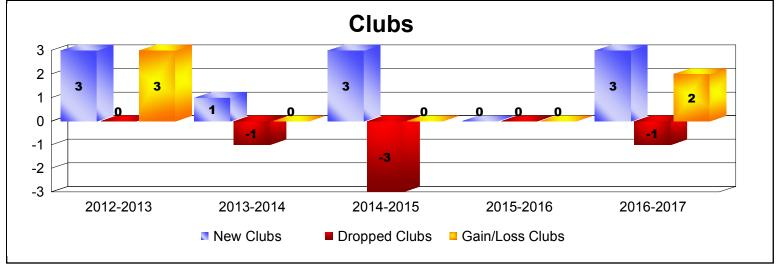
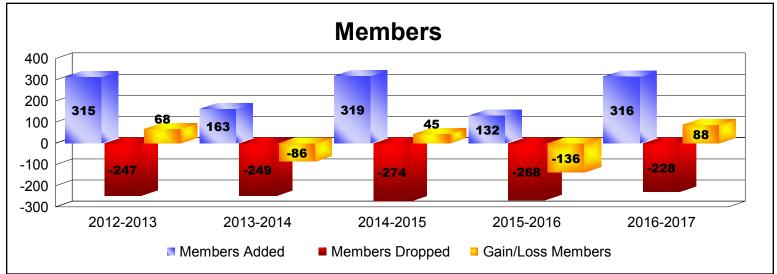
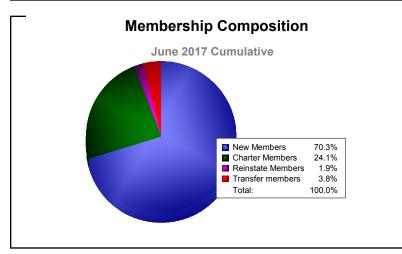
District LC 5

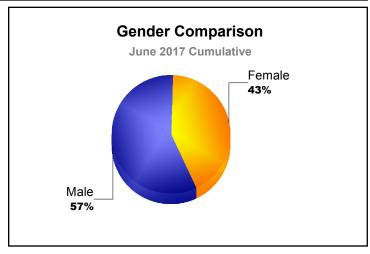
As of June 2017 Cumulative

Year	New Clubs	Dropped Clubs	Gain/ Loss Clubs	New Members	Charter Members	Reinstate Members	Transfer Members	Total Member Added	Total Members Dropped	Gain/ Loss Members
2012-2013	3	0	3	196	87	22	10	315	-247	68
2013-2014	1	-1	0	132	25	4	2	163	-249	-86
2014-2015	3	-3	0	222	84	6	7	319	-274	45
2015-2016	0	0	0	122	3	6	1	132	-268	-136
2016-2017	3	-1	2	222	76	6	12	316	-228	88
Average	2	-1	1	179	55	9	6	249	-253	-4









MBR0065 Page 1 of 1 7/21/2017 12:49:08PM